

## Product overview

Meet our hydraulic attachment tools. Built with technology that makes them light, compact and more powerful than ever.











VC. 1,400-3,200 kg



**ER & ERC** 110-7,000 kg



Water spraying system



Options for ER & ERC - e.g. **Cutting Wheels** 



ER-L 250-1,800 kg



**Cutters** 

pages 14-25



Demolition



Earth-moving



Recycling



ADC 59-806 kg



280-1,900 kg



Auger **Drive Units** 

pages 26-29



**HC** 160–1,400 kg



Hydraulic Compactors

pages 30-31



320-7,400 kg



**Concrete Busters** 

pages 32-33



1,550–7,100 kg



**Combi Cutters** 

pages 34-35



1,820-4,220 kg



### **Demolition Pulverizers**

pages 36-37



1,770–4,550 kg





Bulk Pulverizers

pages 38-39



90-5,700 kg





#### Multi Grapples

pages 40-41



**HM** 1,550–2,000 kg



Hydro Magnets

pages 42-43



**BC** 2,250–6,050 kg



**Bucket Crushers** 

pages 44-45




**BS** 1,710–2,450 kg



#### **Bucket Screener**

pages 46-47







# Welcome to the future of fleet management

Take your hydraulic attachment tools to the next level with our advanced telematics solutions. Our state-of-the-art technology enables comprehensive fleet management by monitoring operating hours, location, and service intervals of your tools. With easy access to all your data via computer or phone, staying on top of maintenance has never been simpler.

Connected tools provide a new level of control, ensuring that utilization is evenly distributed, optimizing transport, and increasing uptime with pre-planned service stops. This not only enhances efficiency but also boosts profitability. Additionally, the integrated location function services contributes to an effective theft prevention system.

Our commitment to innovation means we continually strive to provide you with the solutions you need to succeed today and the technology to lead tomorrow. Our updated telematics offering includes new devices for attachment tools, enabling deeper digital insights and helping you stay ahead in the industry.

Discover different levels of connectivity tailored to your fleet management needs, offering more value and ensuring a robust, connected ecosystem for managing and optimizing your fleets.

Stay tuned for more details and elevate your business with cutting-edge telematics solutions!







### A solid choice

Solid Body Breakers are perfect for demolishing light concrete structures and asphalt pavements, both outdoors and indoors, performing earthworks, scaling in underground operations, and cleaning ladles and converters in foundries.

Energy recovery automatically utilizes the piston recoil energy to reduce vibration levels with the simultaneous increase of performance.

Maintenance-free high-pressure accumulator with a **patented diaphragm support** delivers consistent performance and high reliability.

The optional automatic lubrication systems **ContiLube® II micro** (SB 52–552) and **ContiLube® II** (SB 702–1102) optimize the lubrication procedure and reduce maintenance and standstills to a minimum.

The integrated **pressure** relief valve protects against overloads. Floating fit tool bushing with a patented tool locking system enables quick and easy on-site replacement. The unique Solid Body concept eliminates common parts to enable high durability and a slim, compact, lightweight design.

SB range		SB 52	SB 102	SB 152	SB 202	SB 302	SB 452	SB 552	SB 702	SB 1102
Carrier weight class <sup>1</sup>	t	0.7-1.1	1.1-3	1.9-4.5	2.5-6	4.5-9	6.5-13	9-15	10-17	13-24
Service weight <sup>2</sup>	kg	55	90	140	200	300	440	520	720	1,060
Tool diameter	mm	40	45	50	65	80	95	100	105	120
Max. hydraulic input power	kW	7	9	11	17	20	25	29	34	40
Oil flow rate	l/min	12-27	16-35	25-45	35-65	50-80	55-100	65-115	80-120	100-135
Operating pressure	bar	100-150	100-150	100-150	100-150	100-150	100-150	100-150	120-170	130-180
Impact rate	bpm	750-1,700	750-2,300	850-1,900	850-1,800	600-1,400	550-1,250	650-1,150	600-1,050	550-850
Sound power level guaranteed <sup>3</sup>	dB(A)	117	115	114	118	119	122	126	122	123
A	mm	444	571	686	727	807	849	919	1,012	1,166
В	mm	255	265	280	330	400	470	495	520	610

<sup>&</sup>lt;sup>1</sup> Weights apply to standard carriers only. Any variances must be agreed with Epiroc and/or the carrier manufacturer prior to attachment.
<sup>2</sup> Attachment with standard adapter, screw kit plus working tool.

В



The slim and compact design makes the SB range perfect for working in confined spaces such as inside buildings, along walls or in narrow trenches.







<sup>&</sup>lt;sup>3</sup> EN ISO 3744 in accordance with directive 2000/14/EC. Full details of measurement are available in the Safety and Operating instruction of the product. It can be found on www.epiroc.com/docmine.

## Good vibes only

The Medium Breakers are ideal for concrete and asphalt demolition work, secondary rock breaking and primary rock excavation on construction sites.

The automatic lubrication system **ContiLube® II** optimizes the lubrication procedure and reduces maintenance and standstills to a minimum.

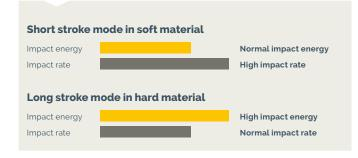
The **VibroSilenced Plus** concept with non-metallic suspension of percussion mechanism in the fully-sealed box reduces noise and vibration levels.

**Energy recovery** automatically utilizes the piston recoil energy to reduce vibration levels and improve performance.

The optional active two-stage sealing system **DustProtector II** extends the service life of components and lowers grease consumption.

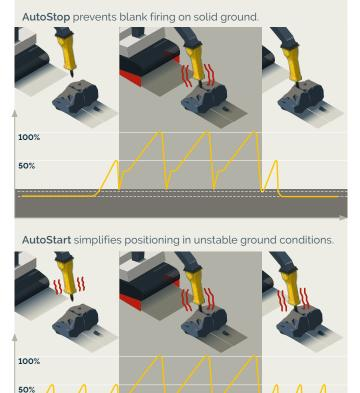


The piston stroke length system **AutoControl** automatically adjusts the output balance during operation thus optimizing performance.



The patented **StartSelect** system enables the operator to adjust the start-up & shutdown behaviour depending on ground conditions.







The Medium Breakers are made for a variety of applications, combining efficiency with high performance.

MB range		MB 750	MB 1000	MB 1200	MB 1500	MB 1650
Carrier weight class <sup>1</sup>	t	10-17	12-21	15-26	17–29	19-32
Service weight <sup>2</sup>	kg	750	1,000	1,200	1,500	1,650
Tool diameter	mm	100	110	120	135	140
Max. hydraulic input power	kW	34	39	42	46	51
Oil flow rate	l/min	80-120	85-130	100-140	120-155	130-170
Operating pressure	bar	140-170	160-180	160-180	160-180	160-180
Impact rate	bpm	370-840	350-750	340-680	330-680	320-640
Sound power level guaranteed <sup>3</sup>	dB(A)	117	120	120	123	121
Standard version						
A	mm	1,320	1,458	1,494	1,550	1,573
В	mm	510	570	600	635	670
DustProtector II version						
A	mm	1,400	1,548	1,580	1,630	1,673
В	mm	430	480	515	555	570



- $^{1}\,$  Weights apply to standard carriers only. Any variances must be agreed with Epiroc and/or the carrier manufacturer prior to attachment.
- Attachment with standard adapter, screw kit plus working tool
   EN ISO 3744 in accordance with directive 2000/14/EC

A breakthrough performance

Our Heavy Breakers are highly adapted for primary blast-free rock excavation and secondary rock breaking on construction sites and in quarries, surface and underground mines as well as primary demolition of massive reinforced concrete structures.

The automatic lubrication system **ContiLube® II** optimizes the lubrication procedure and reduces maintenance and standstills to a minimum.

**Energy recovery** automatically utilizes the piston recoil energy to reduce vibration levels and improve performance.

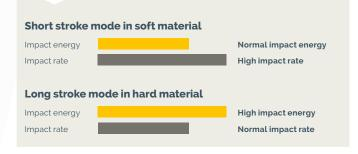
The **VibroSilenced Plus** concept with non-metallic suspension of percussion mechanism in the fully-sealed box reduces noise and vibration levels.

The optional active two-stage sealing system **DustProtector II** extends the service life of components and lowers grease consumption.

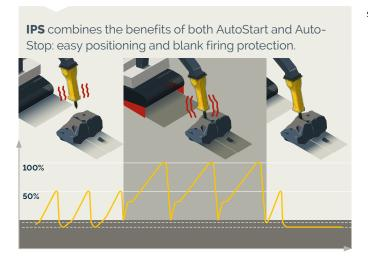


The built-in pressure cut-off valve **PowerAdapt** prevents overloading.

The piston stroke length system **AutoControl** automatically adjusts the output balance during operation thus optimizing performance.



The patented Intelligent Protection System (IPS) automatically adjusts the start-up & shutdown behaviour during operation combining easy positioning with maximum blank firing protection.







The robust design and high durability make the Heavy Breakers suitable for the toughest jobs.



HB range		HB 2000	HB 2500	HB 3100	HB 3600	HB 4100	HB 4700	HB 5800	HB 7000	HB 10000
Carrier weight class <sup>1</sup>	t	22-38	27-46	32-52	35-63	40-70	45-80	58-100	70-120	85-140
Service weight <sup>2</sup>	kg	2,000	2,500	3,100	3,600	4,100	4,700	5,800	7,000	10,000
Tool diameter	mm	145	155	165	170	180	190	200	210	240
Max. hydraulic input power	kW	57	66	81	90	96	108	117	135	159
Oil flow rate	l/min	150-190	170-220	210-270	240-300	250-320	260-360	310-390	360-450	450-530
Operating pressure	bar	160-180	160-180	160-180	160-180	160-180	160-180	160-180	160-180	160-180
Impact rate	bpm	300-625	280-580	280-560	280-560	280-550	280-540	280-480	280-450	250-380
Sound power level guaranteed <sup>3</sup>	dB(A)	120	121	120	123	124	126	121	121	123
Standard version										
A	mm	1,861	2,042	2,209	2,274	2,359	2,454	2,580	2,855	_
В	mm	635	640	675	700	750	790	815	835	_
DustProtector II version										
A	mm	1,926	2,087	2,254	2,318	2,404	2,509	2,635	2,905	3,142
В	mm	570	600	630	650	705	730	760	785	800

- $^{1} \ \ Weights apply to standard carriers only. Any variances must be agreed with Epiroc and/or the carrier manufacturer prior to attachment.$
- $^{\rm 2}\,$  Attachment with standard adapter, screw kit plus working tool
- <sup>3</sup> EN ISO 3744 in accordance with directive 2000/14/EC

## Think

Revolution may come in many forms. This one is shaped like a "V".

Why? It's simply more effective, and gentler on the carrier, the economy, and the environment.

How would you feel about digging a trench without having to go side-to-side to make it even? And save time, money, the environment and your carrier while doing so? Sounds too good to be true. Not with the new V Cutter.

The reliability, robustness and ease of use of our drum cutters have been taken to a new level. Placing the drums in a V-shape enables a cut with a flat base – no material is left untouched between the drums. This means you can dig a more accurate trench much faster. You work this drum cutter like you would a bucket, just go straight. No more zig-zag. The energy and time savings are substantial. It' easier to operate and friendlier for the carrier. In the long run, taking reduced downtime and maintenance into account, it's also a very good investment.



## HexPicks for drum cutters

## Working with drum cutting equipment?



Check out these new picks from Epiroc, the company that recently launched the game-changing V Cutter.

Their unique hexagonal body shape will make your daily maintenance much easier and save you time and costs. Simple but ingenious! Also, thanks to their superior durability, you can rely on maximum performance, minimum wear, and up to 20% longer lifetime.

Suitable for transverse drum cutters, V Cutters and longitudinal cutters, HexPicks will be standard for all deliveries from our factory from 2023.



#### Unique design

only available from Epiroc. Simple to replace using a hexagon wrench.

- Easy daily maintenance: HexPicks can be unstuck with a hexagon wrench
- Better rotation optimizes the resharpening process
- HexPicks can be replaced without effort on a jobsite
- HexPicks protect the drum's pick box

#### QuickSnap retaining system

for fast, easy changing of picks.

- Smart retaining clips enable picks to be changed in a matter of seconds
- Savings in time of over 50% compared with normal circlip or knock-on retainer

#### Up to 20% longer lifetime

(compared to all competing products).

- More uptime, less time spent on maintenance
- Optimized hardening process
- Hore wear resistant material
- Lower costs

### **Shape matters**

There is a brand-new way to work with rock or concrete wall and surface profiling, trenching, soft rock and frozen soil excavation and demolition. Experience the V-shaped drum cutter revolution.










#### Pro bracket - rigid bracket, flexible use

The rigid intermediate bracket offers superior protection for the customer investment with the usual performance. The hydraulic hoses are fed out to the back, in the center of the extension arm, where they are subjected to less mechanical strain and are therefore better protected during work with minimal visual contact with the drum cutter.

Large variety of cutting heads for various applications available

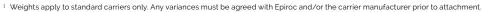
360° endless hydraulic rotation allows optimal positioning and precise handling

Mechanical 360 rotatable bracket with central fixing bolt for easy positioning of drum cutter





V Cutter		VC 1400	VC 2000	VC 3000
Carrier weight class <sup>1</sup>	t	15-25	20-40	35-55
Service weight <sup>2</sup>	kg	1,400	2,000	3,200
Product weight	kg	1,200	1,700	2,900
Nominal power	kW	80	120	160
4	mm	1,260	1,470	1,690
3	mm	920	1,020	1,160
3	mm	585	720	800
Rotational speed	rpm	80	75	70
Optimum oil flow <sup>3</sup>	l/min	120-170	205-300	270-350
Maximum torque <sup>4</sup>	kNm	11.4	23.4	29.7
Maximum cutting forc <sup>4</sup>	kN	39	65	74
Pick shaft diameter	mm	30	30	30
Number of picks	pcs	60	60	72
Pick speed	m/s	2.4	2.8	2.9
Maximum material hardness	MPa	60	80	100
Maximum oil flow <sup>5</sup>	l/min	200	320	410
Operating pressure, max.	bar	350	350	350



<sup>&</sup>lt;sup>2</sup> Attachment with standard picks & average-sized adapter plate <sup>3</sup> Various motor variants available per model <sup>4</sup> at 350 bar <sup>5</sup> at 10 bar



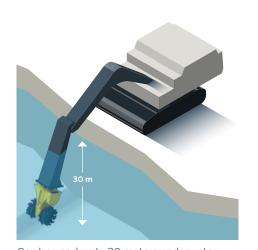
## Working side by side

Transverse Drum Cutters are an excellent choice for rock or concrete wall and surface profiling, trenching, soft rock and frozen soil excavation and demolition.

Extremely **robust spur gears** for optimum energy transmission and reliability



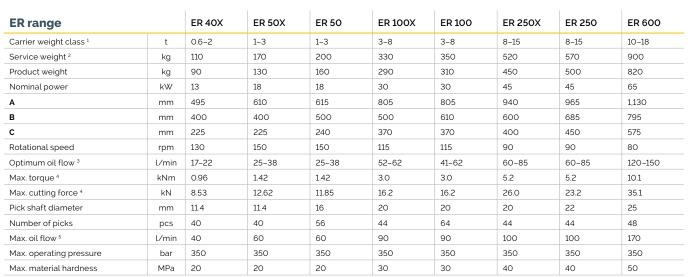
QuickSnap retaining system (ER 600–3000) for quick and easy pick changing



Can be used up to 30 meters underwater without additional installation or modification.

**Large variety of cutting heads** for various applications available

Robust housing design with HARDOX wear protection for higher uptime



<sup>1</sup> Weights apply to standard carriers only. Any variances must be agreed with Epiroc and/or the carrier manufacturer prior to attachment

 $<sup>^{2}</sup>$  Attachment with standard picks & average-sized adapter plate  $^{3}$  Various motor variants available per model  $^{4}$  at 350 bar  $^{5}$  at 10 bar  $^{5}$ 



Mechnical 360° rotatable bracket (ER 50–3000) with central fixing bolt for easy positioning of drum cutter

Adoptable high torque **gear motor** for higher productivity and motor lifetime






Pick sleeves (ER 650-5500) are replaceable









ER range		ER 650	ER 1500X	ER 1500XL	ER 1700	ER 2000X	ER 2000	ER 3000	ER 4000	ER 5500
Carrier weight class <sup>1</sup>	t	15-28	20-40	20-40	30-50	35-55	35-55	50-70	55-75	70-125
Service weight <sup>2</sup>	kg	1,200	2,000	2,100	2,450	2,700	2,900	4,000	5,500	7,000
Product weight	kg	1,000	1,750	1,850	2,200	2,400	2,600	3,500	4,800	6,000
Nominal power	kW	80	120	120	120	160	160	200	280	400
A	mm	1,250	1,425	1,425	1,425	1,600	1,600	1,650	1,874	1,970
В	mm	800	880	1,000	1,040	1,050	1,250	1,330	1,300	1,600
С	mm	585	720	720	720	720	720	805	900	920
Rotational speed	rpm	80	75	75	72	65	65	53	50	48
Optimum oil flow <sup>3</sup>	l/min	140-190	205-300	205-300	290-360	300-390	300-390	350-450	500-750	700-950
Max. torque <sup>4</sup>	kNm	12.4	23.4	23.4	27.9	31.5	31.5	46.8	46.8	111.5
Max. cutting force 4	kN	43.4	65.0	65.0	77.5	87.5	87.5	116.3	116.3	242.4
Pick shaft diameter	mm	30	30	30	30	30	30	30/38	38	38
Number of picks	pcs	44	44	48	56	56	56	64	78	68
Max. oil flow 5	l/min	210	320	320	360	410	410	500	800	1,000
Max. operating pressure	bar	350	350	350	350	350	350	350	350	350
Max. material hardness	MPa	60	80	80	80	100	100	100	120	130

<sup>1</sup> Weights apply to standard carriers only. Any variances must be agreed with Epiroc and/or the carrier manufacturer prior to attachment.

<sup>&</sup>lt;sup>2</sup> Attachment with standard picks & average-sized adapter plate <sup>3</sup> Various motor variants available per model <sup>4</sup> at 350 bar <sup>5</sup> at 10 bar

## **Cutting the competition**

The integrated hydraulic rotation for our Drum Cutters allows for even more productive, precise and accurate work in challenging tasks.

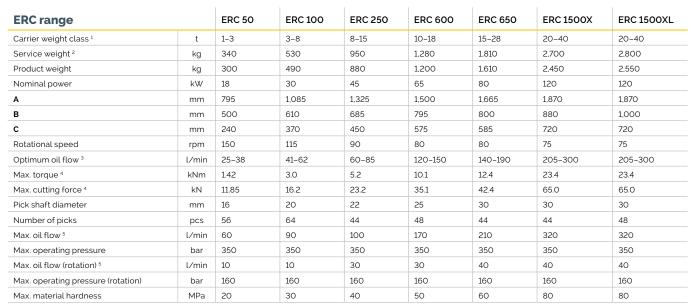
Extremely **robust spur gears** for optimum energy transmission and reliability



QuickSnap retaining system (ERC 600–3000) for quick and easy pick changing

High load resistant output shaft bearing system with lubrication-free slide ring seal system

**Large variety of cutting heads** for various applications available



<sup>1</sup> Weights apply to standard carriers only. Any variances must be agreed with Epiroc and/or the carrier manufacturer prior to attachment.

<sup>&</sup>lt;sup>2</sup> Attachment with standard picks & average-sized adapter plate <sup>3</sup> Various motor variants available per model <sup>4</sup> at 350 bar <sup>5</sup> at 10 bar



360° endless **hydraulic** rotation allows optimal positioning and precise handling

Adoptable high torque **gear** motor for higher productivity and motor lifetime




Pick sleeves (ERC 650-3000) are replaceable





ERC range		ERC 1700	ERC 2000	ERC 3000
Carrier weight class <sup>1</sup>	t	30-50	35-55	50-70
Service weight <sup>2</sup>	kg	3,240	3,600	5,700
Product weight	kg	2,990	3,300	5,200
Nominal power	kW	120	160	200
A	mm	1,875	1,990	2,220
В	mm	1,040	1,250	1,330
С	mm	720	720	805
Rotational speed	rpm	72	65	53
Optimum oil flow <sup>3</sup>	l/min	290-360	300-390	350-450
Max. torque <sup>4</sup>	kNm	27.9	31.5	46.8
Max. cutting force <sup>4</sup>	kN	77.5	87.5	116.3
Pick shaft diameter	mm	30	30	30/38
Number of picks	pcs	56	56	64
Max. oil flow <sup>5</sup>	l/min	400	410	500
Max. operating pressure	bar	350	350	350
Max. oil flow (rotation) <sup>5</sup>	l/min	40	40	60
Max. operating pressure (rotation)	bar	160	160	160
Max. material hardness	MPa	80	100	100

 $<sup>^{1}\,</sup>$  Weights apply to standard carriers only. Any variances must be agreed with Epiroc and/or the carrier manufacturer prior to attachment. <sup>2</sup> Attachment with standard picks & average-sized adapter plate <sup>3</sup> Various motor variants available per model. <sup>4</sup> at 350 bar. <sup>5</sup> at 10 bar.





# One machine – various applications

#### Pro bracket - rigid bracket, flexible use

The rigid intermediate bracket offers guaranteed protection for the customer investment with the usual performance. The hydraulic hoses are fed out to the back, in the centre of the extension arm protection, are subjected to less mechanical strain and are therefore better protected during work with minimal visual contact with the drum cutter in particular. Available for ER 650 – ER 2000.



#### HATCON™ -A new level of control

HATCON™ enables next level fleet management by monitoring operating hours, location and service intervals of your tools. Available for ER 100 – ER 5500¹.

#### Breathe deeply with our dust extraction systems

#### Water spraying system

The solution is to spray water directly onto the cutting head area so the water is applied at the actual location itself.

Available for ER 40 – ER 5500<sup>1</sup>.



#### **Dust suction hood**

For indoor use where water spraying is not possible, we also offer small drum cutter models with a dust suction hood for dry dust collection.

Available for ER 40 – ER 1001.





#### **ER** without drums

Our drum cutter allows high flexibility on site by changing just the cutting heads for different applications.

We also offer special solutions for extraordinary applications:

- Underwater Kits for applications up to 2,000 m depth
- Arctic Kits for extreme low temperatures up to -50° C
- High temperature kits for working in hot environment such as in steel factories



#### Standard cutting head

The standard cutting head covers the most common applications.



#### **Cutting wheel**

For narrow trenches and targeted slots in rock, concrete or asphalt. Available for ER 50 – ER 3000<sup>1</sup>.

#### **Special heads**



#### **Brush head**

For cleaning surfaces such as steel plates, concrete walls and shotcrete walls. Available for ER 40 – ER 650.



#### **Profiling head**

For a better surface finish such as for tunnel lining or diaphragm walls. Available for ER 250 – ER 3000.



#### **Wood cutting head**

For wood and tree stump grinding. Available for ER 250 – ER 1500.



#### Mixing head

For soil mixing and conditioning in soft to medium hard grounds. Available for ER 600 – ER 2000.



#### High production head

For soft rock mineral excavation. Available for ER 650 – ER 5500.

### Diggin' ditches

Axial Drum Cutters are designed for narrow trenching, pile head removal and gutter cleaning.





Robust housing for higher uptime

Adoptable **high torque radial piston motor** for higher productivity

Strong and **lubrication-free bearing system** for minimum downtime

**Large variety of cutting heads** for various applications available

Cutter head can be replaced by auger for soft rock drilling



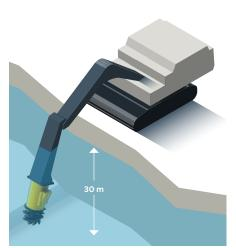
ER-L range		ER 100L	ER 250L	ER 400L	ER 450L	ER 600L
Carrier weight class <sup>1</sup>	t	3-8	8-15	12-17	12-17	15-22
Service weight <sup>2</sup>	kg	250	410	440	450	660
Product weight <sup>3</sup>	kg	210	340	365	375	580
Nominal power	kW	30	45	65	65	65
A	mm	810	1,130	1,130	1,160	1,340
В	mm	310	355	355	380	550
С	mm	370	400	400	450	535
Rotational speed	rpm	110	90	80	80	80
Optimum oil flow <sup>4</sup>	l/min	52-62	60-85	120-150	120-150	120-150
Max. torque <sup>5</sup>	kNm	3.12	5.2	10.4	10.4	10.4
Max. cutting force <sup>5</sup>	kN	16.9	26.0	52.0	46.2	38.9
Pick shaft diameter	mm	20	20	20	22	22
Number of picks	pcs	32	40	40	30	42
Max. oil flow <sup>6</sup>	l/min	90	100	170	170	170
Max. operating pressure	bar	350	350	350	350	350

 $<sup>^{1} \ \ \</sup>text{Weights apply to standard carriers only. Any variances must be agreed with Epiroc and/or the carrier manufacturer prior to attachment.}$ 

<sup>&</sup>lt;sup>2</sup> Attachment with standard picks & average-sized adapter plate <sup>3</sup> Various motor variants available per model <sup>4</sup> at 350 bar <sup>5</sup> at 10 bar







Can be used up to 30 meters underwater without additional installation or modification.





ER-L range		ERL 700	ERL 1100	ER 1500L	ER 2000L
Carrier weight class <sup>1</sup>	t	15-25	20-35	20-40	35-55
Service weight <sup>2</sup>	kg	700	900	1,450	1,800
Product weight	kg	600	660	1,200	1,500
Nominal power	kW	70	120	120	160
A	mm	1,230	1,270	1,440	1,500
В	mm	390	430	590	600
С	mm	450	500	680	720
Rotational speed	rpm	75	75	75	65
Optimum oil flow <sup>3</sup>	l/min	160	240-300	200-300	300-390
Max. torque <sup>4</sup>	kNm	11.7	23.4	23.4	33.5
Max. cutting force <sup>4</sup>	kN	52.0	93.6	68.8	93.0
Pick shaft diameter	mm	22	30	30	30
Number of picks	pcs	30	26	24	28
Max. oil flow <sup>5</sup>	l/min	200	320	320	410
Max. operating pressure	bar	350	350	350	350

Weights apply to standard carriers only. Any variances must be agreed with Epiroc and/or the carrier manufacturer prior to attachment.
 Attachment with standard picks & average-sized adapter plate
 Various motor variants available per model
 4 at 350 bar
 5 at 10 bar

## Precision in every turn

Auger Drill Compact (ADC): Our advanced drilling solution designed for mini excavators, excavators, skid steer loaders, backhoe loaders, and telehandlers. For exceptional performance, reliability, and versatility across various applications.



Specialised gearing

Engineered to handle high torque and shock loading, ensuring durability.

Advanced engineering

Eliminates high-stress areas, resulting in a robust and durable product.

**Wide range of augers** 

Available in diameters from 150 to 800 mm, with extension shafts.

Premium replaceable consumables

Premium Tungsten Carbide wearing parts for unmatched longevity, excelling in tough conditions.

Whether you are enhancing the greenery in urban parks, transforming landscapes, tilling the soil for agricultural projects, or maintaining municipal infrastructure, the Epiroc Auger Drills Compact range offers unmatched performance and efficiency.







ADC range	ADC range		ADC 20		ADC 25		ADC 30		ADC 35		OC 45	
Carrier weight class <sup>1</sup>	t	1	-2.5		2-3	2	2.5-4	3	3-4.5	3	5-54	
Drilling range	mm	150	0-450	150	0-500	150	0-600	150	0-700	150	008-C	
Oil flow range	l/min	25	55	35	65	35	75	40	85	40	95	
Speed range	rpm	45	98	51	94	48	103	44	93	35	83	
Oil pressure range	bar	140	240	140	240	160	260	140	260	160	260	
Torque range	nm	1,245	2,134	1,544	2,646	1,848	3,003	2,326	3,780	2,916	4,739	
Unit diameter	mm	2	230	230		253		253			253	
Unit length	mm		584		584	616		616		616		
Mass	kg	59		59			71		71		72	
Shaft form and size	mm	Round	65	Round	65	Round	65	Round	65	Round	65	
Auger range		S1 - 65	mm round	S1 - 65	S1 - 65 mm round		S1 - 65 mm round		S1 - 65 mm round		S1 - 65 mm round	

 $<sup>^1\,</sup>$  Weights apply to standard carriers only. Any variances must be agreed with Epiroc and/or the carrier manufacturer prior to attachment.

- Our planetary gearbox features uniquely designed components and specialised gearing, making it a standout in the market.
- Employing advanced engineering techniques, we've successfully eliminated highstress areas associated with high torque loading.
- The result is a robust and durable product that can withstand the most demanding conditions.
- Single piece anti pull out shaft – never worry about shaft pull out ratings again!
- Extreme duty radial shaft

seals - promoting reduced

service intervals.

 Steel seal protector fitted as standard, no more exposed seals!



- Compact, high torque, efficient hydraulic motors
- Increased flow capabilities for improved drilling productivity
- Simplified installation no case drain line required
- Optimum performance achieved using hunting ratios
- Benefits
  - prolonged life
  - increased efficiency
  - reduced service intervals


- · Feature:
  - Oversized bearings
- · Benifit:
  - Improved shock and load handling

ADC range	ADC range		ADC 55		ADC 70		ADC 70+		C 80+
Carrier weight class <sup>1</sup>	t		3-6	4	.5–7	5-8	3 & bhl	7–10	0 & bhl
Drilling range	mm	20	200-600 200-700 200-700		200-800				
Oil flow range	l/min	60	115	70	135	70	170	70	180
Speed range	rpm	48	91	43	84	43	105	35	89
Oil pressure range	bar	160	260	160	260	140	260	140	260
Torque range	nm	3,207	5,211	4,104	6,670	3,598	6,683	4,519	8,392
Unit diameter	mm		286	2	286	2	286		286
Unit length	mm		733	7	<b>'</b> 33	8	306		306
Mass	kg		115 116 123		123		124		
Shaft form and size	mm	Square	75	Square	75	Square	75	Square	75
Auger range		S2 - 75ı	mm square	S2 - 75n	nm square	S2 - 75r	nm square	S2 - 75r	nm square

 $<sup>^{1} \ \</sup> Weights apply to standard carriers only. Any variances must be agreed with Epiroc and/or the carrier manufacturer prior to attachment.$ 

### **Know the drill**

Based on our Drum Cutter technology, the auger drives are ideal for challenging soil and soft rock drilling operations.



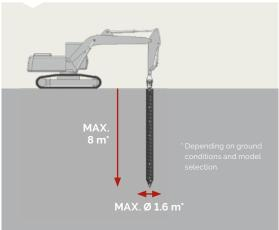


#### Soil Classifications<sup>5</sup>

	J	301010113
	1	Topsoil
EBK-F	2	Liquid Soil
-	3	Soil easy to excavate
EBK-RF	4	Soil medium hard to excavate
4	4	Soil medium hard to excavate
-	5	Soil hard to excavate
EBK-R3	6	Rock easy to excavate & similar soil
Salt c	5	Soil hard to excavate
	6	Rock easy to excavate & similar soil
EBK-R3 HD	7	Rock hard to excavate (max. 60–80 MPa)

Choice of drill bits for various ground conditions









ADU range		ADU 100	ADU 250	ADU 450	ADU 600	ERL 700	ERL 1100	ADU 1500	ADU 2000
Carrier weight class <sup>1</sup>	t	3-8	8-15	8-17	14-22	15-30	18-35	18-40	30-55
Service weight <sup>2</sup>	kg	280	420	445	750	800	1,090	1,370	1,900
Product weight	kg	170	270	290	460	510	540	850	1,250
Nominal power	kW	30	45	65	65	70	120	120	160
A	mm	900	810	810	1,260	1,090	1,090	1,200	1,250
В	mm	300	350	360	350	400	400	600	660
H (hexagonal connector size)	mm	80	80	80	80/120/160	160	160	80/120/160	120/160
Rotational speed	rpm	50-110	40-80	40-80	40-80	50-90	50-70	50-70	30-60
Optimum oil flow <sup>3</sup>	l/min	30-60	40-75	75-150	75–150	105-170	200-300	200-300	200-360
Max. torque <sup>4</sup>	kNm	3.12	5.2	10.4	10.4	11.7	23.4	23.4	33.5
Max. oil flow	l/min	90	85	170	170	200	320	320	400
Max. operating pressure	bar	350	350	350	350	350	350	350	350
Drilling capabilities									
Max. recommended drilling depth	mm	3,500	5,000	5,000	6,000	6,000	7,000	7,000	8,000
Max. recommended drilling diameter (Soil class 1–3 5)	mm	400	500	800	900	1,000	1,500	1,500	1,600
Max. recommended drilling diameter (Soil class 4–5 5)	mm	300	400	600	700	900	1,200	1,200	1,500
Max. recommended drilling diameter (Soil class 6–7 5)	mm	-	300	500	500	600	900	900	1,100

<sup>&</sup>lt;sup>1</sup> Weights apply to standard carriers only. Any variances must be agreed with Epiroc and/or the carrier manufacturer prior to attachment.
<sup>2</sup> Attachment with average-sized adpater plate incl. hinge bracket <sup>3</sup> at 200 bar <sup>4</sup> at 350 bar <sup>5</sup> according to DIN 18300


### On solid ground


The Hydraulic Compactors are designed for effectively compacting soil in trenching, ground levelling, embankment construction, driving in posts, sheet piling and other formworks.




To improve force distribution and thus lessen the strain, the outward shock mounts are tilted 15°.

HC range		HC 150 <sup>3</sup>	HC 350 <sup>3</sup>	HC 450 <sup>3</sup>	HC 850 <sup>3</sup>	HC 1050 <sup>3</sup>			
Static version									
Carrier weight class <sup>1</sup>	t	1-3	3-8	4-9	9-20	20-40			
Service weight <sup>2</sup>	kg	160	330	450	890	1,130			
Product weight	kg	140	296	408	832	1,040			
Α	mm	486	623	622	764	786			
В	mm	295	475	610	710	864			
С	mm	721	846	929	1,272	1,364			
Rotating version									
Carrier weight class <sup>1</sup>	t	-	4-8	5-9	9-20	20-40			
Service weight <sup>2</sup>	kg	-	450	570	1,010	1,320			
Product weight	kg	-	416	528	952	1,225			
Α	mm	-	913	912	1,054	1,088			
В	mm	-	475	610	710	864			
С	mm	-	846	929	1,272	1,364			
Static and rotating version									
Force	kN	14	23	36	73	105			
Number of revolutions	rpm	2,100	2,100	2,200	2,200	2,200			
Frequency	Hz	35	35	37	37	37			
Compaction coverage	m²	0.17	0.31	0.40	0.68	0.90			
Oil flow rate	l/min	30	57	76	114	151			
Max. operating pressure	bar	150	160	160	200	200			
Oil flow rate (rotation)	l/min	-	25	25	25	25			
Max. operating pressure (rotation)	bar	-	320	320	320	320			





The integrated **flow and** pressure control valve prevents overloading.





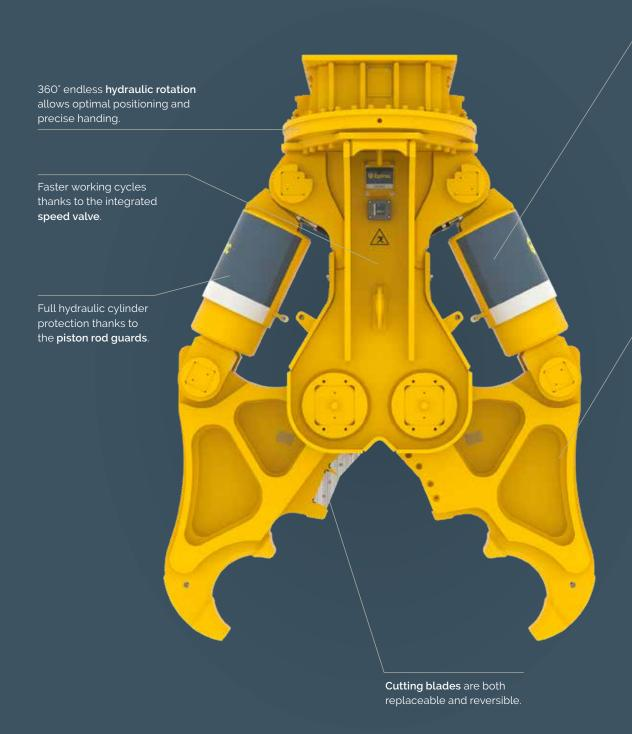
Our low-noise Hydraulic Compactors work quickly, are simple to operate and make positioning easy.

Weights apply to standard carriers only. Any variances must be agreed with Epiroc and/or the carrier manufacturer prior to attachment.
 Attachment with average-sized adapter plate

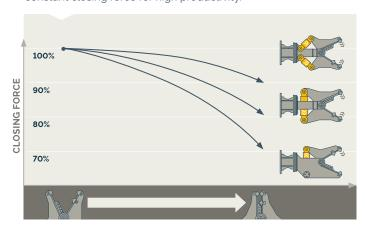
<sup>&</sup>lt;sup>3</sup> Drainage line required

## When the demand is high

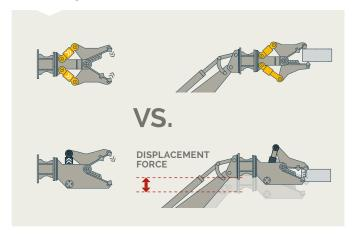
Our Concrete Busters are perfectly designed for primary demolition of wide reinforced concrete structures.



#### Two powerful hydraulic cylinders deliver virtually constant closing force for high productivity.




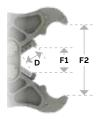
Two independently moving jaws eliminate displacement force, thus lowering stress levels.





The lightweight Concrete Busters are ideal for high reach deconstruction. Perfect for demolition sites in residential areas.





CB range		CB 350	CB 750	CB 950	CB 2500	CB 4500	CB 5500	CB 7500
Carrier weight class <sup>1</sup>	t	2-6	6-13	11-17	20-35	40-55	50-65	70-85
Service weight <sup>2</sup>	kg	320	730	940	2,600	4,650	5,500	7,400
Product weight	kg	290	617	794	2,370	4,295	5,080	6,750
A	mm	907	1,374	1,700	2,260	2,650	2,950	3,300
В	mm	380	480	680	1,100	1,400	1,600	1,800
С	mm	219	269	324	750	810	1,060	1,120
D	mm	90	140	140	240	280	350	350
F1	t	199	236	312	360	400	690	960
F2	t	40	45	55	100	130	150	190
Cycle time (opening/closing) <sup>3</sup>	sec	3.8/3.0	3.4/2.6	5.8/5.0	3.8/2.8	3.6/2.6	4.1/3.5	4.8/4.7
Oil flow rate (opening & closing)	l/min	50-90	90-180	90-180	250	300-400	350-450	550
Max. operating pressure (opening & closing)	bar	300	350	350	350	350	350	350
Oil flow rate (rotation)	l/min	5-10	20-25	20-25	35-50	50	50	50
Max. operating pressure (rotation)	bar	170	210	210	170	115	115	115

 $<sup>^{1} \ \</sup> Weights apply to standard carriers only. Any variances must be agreed with Epiroc and/or the carrier manufacturer prior to attachment.$ 

Attachment with average-sized adapter plate
 With max. oil flow

### **Cutting edge**


Our multi-purpose Combi Cutters with various jaw type options can be used flexibly in primary demolition and secondary reduction of concrete structures as well as cutting steel structures at demolition sites.



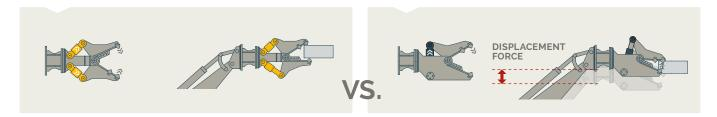
#### Two powerful hydraulic cylinders deliver virtually constant closing force for high productivity.

100%
90%
80%
70%

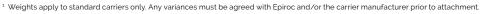
Our highly dependable and versatile Combi Cutters feature two powerful hydraulic cylinders for superior productivity.




Two independently moving jaws eliminate displacement force, thus lowering stress levels.

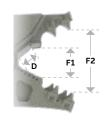


CC range			CC 1600	CC 2300	CC 3100	CC 3700	CC 5000	CC 7000
Carrier weight	class <sup>1</sup>	t	13-23	20-30	25-40	30-50	45-65	58-85
Universal vers	sion (U)							
	Service weight <sup>2</sup>	kg	1,625	2,290	3,130	3,720	5,300	7,100
	Product weight	kg	1,454	2,080	2,860	3,420	4,850	6,450
1	Α	mm	1,862	2,159	2,341	2,420	2,960	3,100
	В	mm	700	750	870	1,000	1,300	1,400
<b>26</b>	С	mm	490	660	700	765	1,090	1,150
	D	mm	350	350	350	525	525	525
Mark.	F1	t	197	257	430	510	620	830
	F2	t	57	70	104	126	155	180
Steel cutting v	version (S)							
	Service weight <sup>2</sup>	kg	1,550	2,160	2,865	3,400	4,960	6,750
	Product weight	kg	1,350	1,950	2,635	3,110	4,510	6,000
- 1	Α	mm	1,786	1,983	2,059	2,320	2,800	2,930
	В	mm	380	415	400	440	720	750
	С	mm	385	485	465	625	865	900
A Committee	D	mm	380	380	380	525	875	875
)	F1	t	197	294	430	510	620	830
	F2	t	61	87	145	147	198	205
Pulverizer ver	sion (P)							
	Service weight <sup>2</sup>	kg	2,070	2,670	3,500	4,300	_	_
	Product weight	kg	1,870	2,460	3,265	3,975	_	_
Water Control	A	mm	1,887	2,110	2,265	2,390	_	_
OLA	В	mm	830	747	832	960	-	_
0	С	mm	540	605	643	692	_	_
70	D	mm	140	140	140	190	_	_
1 8	E	mm	630	720	765	852	_	_
-	F1	t	197	264	430	510	_	_
	F2	t	54	71	112	129	_	_
Universal (U),	Steel cutting (S) & Pulveri		-		1			
	ening/closing)	sec	1.3/1.3	1.7/1.6	3.1/2.9	3.0/2.8	3.7/3.2	3.7/3.7
Oil flow rate		l/min	150-250	150-250	150-250	220-350	350-450	450-550
Max. operating pressure		bar	350	350	350	350	350	350
Oil flow (rotation)		l/min	35-50	35-50	35-50	35-50	50	50
Max. operating pressure (rotation)		bar	170	170	170	170	115	115



<sup>&</sup>lt;sup>2</sup> Attachment with average-sized adapter plate





## Levelling the working field

The straight design of the Demolition Pulverizer makes it optimally suited for primary demolition and secondary reduction of non-reinforced and reinforced concrete structures.





Key benefits of the optional Performance Booster:

#### 

The Epiroc Performance Booster elevates the DP 1820's performance by up to an impressive 20%, ensuring jobs are completed faster and more efficiently.

#### Reduced jaw cycle time

The Performance Booster not only boosts power but also minimizes jaw cycle time by up to 25%, contributing to increased productivity on the job site.

#### Fuel efficiency

Expect a significant reduction in carrier fuel consumption up to 35%, making the DP 1820 with Performance Booster a sustainable and cost-effective solution.

The Performance Booster can be retrofitted onto existing attachments, a distinctive feature made possible by the robustness of the standard Epiroc pulverizer body.

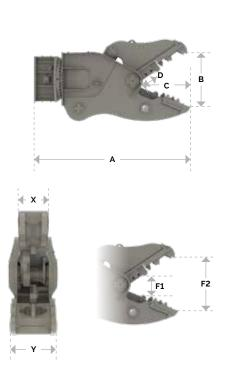




Long-term use is guaranteed by the extremely robust design of the Demolition Pulverizers. Wear parts are also easily replaced on-site.

DP range		DP 1820	DP 2320	DP 3220	DP 4220		
Carrier weight class <sup>1</sup>	t	15-22	18-29	26-45	38-57		
Service weight <sup>2</sup>	kg	1,820	2,350	3,250	4,220		
Weight without adapter	kg	1,650	2,150	2,990	3,920		
Α	mm	2,187	2,270	2,588	2,865		
В	mm	746	835	1,003	1,113		
С	mm	720	826	993	1,076		
D	mm	190	190	240	240		
x	mm	260	288	303	315		
Υ	mm	400	440	450	470		
Operating pressure	bar	350	350	350	350		
Oil flow	l/min	140-200	150-250	200-300	300-400		
Max. operating pressure, rotation	bar	170	170	170	170		
Oil flow, rotation	l/min	35-50	35-50	35-50	35-50		
Standard version							
F1	t	227	280	389	500		
F2	t	71	81	102	125		
Closing cycle <sup>3</sup>	sec.	1.6	1.8	1.9	1.6		
Opening cycle <sup>3</sup>	sec.	1.8	1.8	2.1	2.7		
With Performance Booster							
F1	t	274	339	473	616		
F2	t	86	97	124	154		
Closing cycle <sup>3</sup>	sec.	2.0	2.1	2.4	2.6		
Opening cycle <sup>3</sup>	sec.	1.1	1.1	1.2	1.3		

 $<sup>^{1}\,</sup>$  Weight apply to standard carriers only. Any variations must be agreed with Epiroc and/or the carrier manufacturer.



Pulverizer with medium - sized adapter.
 With max Oil flow.

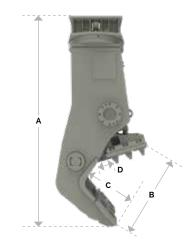


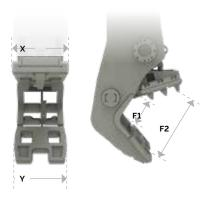




BP range		BP 1650	BP 2050	BP 3050	BP 4050
Static version		I.			
Carrier weight class <sup>1</sup>	t	14-23	18-27	25-40	40-55
Service weight <sup>2</sup>	kg	1,770	2,130	3,100	4,550
Product weight	kg	1,600	1,930	2,840	4,100
A	mm	2,100	2,240	2,645	2,980
В	mm	760	875	1,020	1,200
С	mm	550	610	650	800
D	mm	175	190	190	240
X	mm	400	430	590	680
Υ	mm	520	550	650	725
Rotating version					
Carrier weight class <sup>1</sup>	t	18-23	22-27	30-40	43-55
Service weight <sup>2</sup>	kg	2,140	2,660	3,850	5,390
Product weight	kg	1,970	2,420	3,500	4,940
A	mm	2,520	2,630	2,990	3,395
В	mm	760	875	1,020	1,200
С	mm	550	610	650	800
D	mm	175	190	190	240
x	mm	400	430	590	680
Υ	mm	520	550	650	725
Static and rotating version					
F1	t	210	290	365	310
F2	t	74	90	115	131
Cycle time (opening/closing)	sec	2.0/1.9	2.9/2.5	2.9/2.7	3.1/3.3
Oil flow rate (opening & closing)	l/min	150-250	150-250	250-350	300-400
Max. operating pressure (opening & closing)	bar	350	350	350	350
Oil flow rate (rotation)	l/min	35-50	35-50	35-50	35-50
Max. operating pressure (rotation)	bar	170	170	170	170


Weights apply to standard carriers only. Any variances must be agreed with Epiroc and/or the carrier manufacturer prior to attachment.
 Attachment with average-sized adapter plate





## Turn up the volume

Our Multi Grapples are ideal for loading and sorting various materials as well as demolishing wooden and masonry structures.



MG range		MG 100	MG 200	MG 300	MG 400	MG 500	MG 800	MG 1000
Carrier weight class <sup>1</sup>	t	0.7-1.8	1.2-4	2-6	4-8	5-10	10-16	12-20
Service weight (rotating version) <sup>2</sup>	kg	108	216	324	516	588	985	1,214
Product weight (rotating version)	kg	90	180	270	430	490	821	1,014
Product weight (static version)	kg	-	_	_	375	400	698	905
A	mm	600	651	750	892	892	1,130	1,275
В	mm	580	841	1,157	1,480	1,585	1,747	1,900
С	mm	312	450	500	603	705	800	810
D	mm	-	_	_	755	755	842	991
F1	t	0.6	1.5	2.0	2.3	2.4	3.8	4.6
Loading volume	m³	0.02	0.05	0.11	0.21	0.25	0.35	0.49
Oil flow rate (opening & closing)	l/min	15	25	35	40	35-50	70-100	85-120
Max. operating pressure (opening & closing)	bar	300	300	300	300	300	350	350
Oil flow rate (rotation)	l/min	3-5	5-10	5-10	10-15	10-15	20-25	20-25
Max. operating pressure (rotation)	bar	170	170	170	170	170	170	170





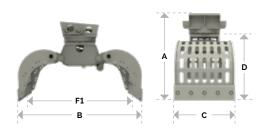
Our Multi Grapples handle any material with utmost precision. They deliver a steady grip and virtually constant closing force.

**Cutting blades** are both replaceable and reversible.

Optional **bolt-on side plates** for handling fine-grained material and debris (MG 400–1500).







MG range		MG 1500	MG 1800	MG 2300	MG 2700	MG 3000	MG 5000
Carrier weight class <sup>1</sup>	t	16-24	20-28	25-38	28-50	35-50	45-100
Service weight (rotating version) <sup>2</sup>	kg	1,776	1,965	2,496	3,045	3,265	5,700
Product weight (rotating version)	kg	1,480	1,633	2,080	2,538	3,000	5,000
Product weight (static version)	kg	1,336	_	-	-	-	_
A	mm	1,478	1,478	1,448	1,651	1,800	2,000
В	mm	2,014	2,014	2,255	2,246	2,460	3,000
С	mm	1,030	1,210	1,210	1,220	1,500	1,500
D	mm	1,130	-	-	-	-	-
F1	t	6.8	6.8	8.0	9.0	9.0	13.0
Loading volume	m <sup>3</sup>	0.73	0.86	0.88	0.92	1.30	1.60
Oil flow rate (opening & closing)	l/min	120-170	150-170	160-180	180-200	180-200	280-300
Max. operating pressure (opening & closing)	bar	350	350	350	350	350	350
Oil flow rate (rotation)	l/min	30-35	30-35	30-35	30-35	30-35	50-60
Max. operating pressure (rotation)	bar	170	170	170	170	210	210

 $<sup>^{1} \ \ \</sup>text{Weights apply to standard carriers only. Any variances must be agreed with Epiroc and/or the carrier manufacturer prior to attachment.}$ 

<sup>&</sup>lt;sup>2</sup> Attachment with average-sized adapter plate

### **Waste no time**

Hydro Magnets are the best way to pick up valuable scrap metal on-site and turn it into profit. They also protect the workforce and equipment by keeping the ground clear and safe.



Magnetization can be operated either hydraulically or electrically by radio remote control.

Fixed magnet plate for demolition and construction sites and movable magnet plate with chain connector for mass



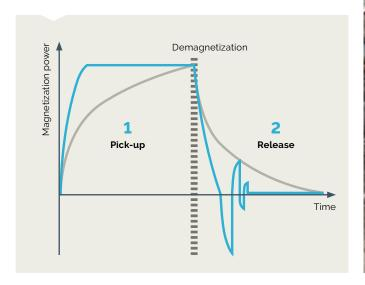








Built-in **generator with advanced control technology** provides faster material pick-up by a quick magnetization with impulse excitation and material release by automatic demagnetization with counter voltage and sequence pulsation.





HM range		HM 1500 <sup>3</sup>	HM 2000 <sup>3</sup>
Carrier weight class <sup>1</sup>	t	12-30	15-45
Service weight <sup>2</sup>	kg	1,550	2,000
Product weight	kg	1,360	1,650
A (Fixed/movable version)	mm	1,025/1,580	1,050/1,605
В	mm	280	305
С	mm	1,060	1,250
Generator power	kW	13	13
Magnet power	kW	6	9
Tearing force	t	11.5	15.0
Maximum load	t	5.8	7.5
Oil flow rate (generator activation)	l/min	90-250	90-250
Max. operating pressure (generator activation)	bar	350	350
Oil flow rate (magnet plate activation)	l/min	20	20
Max. operating pressure (magnet plate activation)	bar	50	50



<sup>&</sup>lt;sup>1</sup> Weights apply to standard carriers only. Any variances must be agreed with Epiroc and/or the carrier manufacturer prior to attachment.

<sup>&</sup>lt;sup>2</sup> Attachment with average-sized adapter plate


<sup>&</sup>lt;sup>3</sup> Drainage line required

## A crush at work

Our Bucket Crushers make easy work of concrete debris, rubble, masonry, asphalt, natural stone and rock by crushing the material on site.

The internal timing belt transmission, driven by two powerful hydraulic motors, has a narrower design and enables a reversible running direction to remove jammed material.

Quick grain size adjustment without special tools thanks to an intuitive system.





**BC 2100**Grain sizes 20/40/60/90 mm



BC 2500/BC 3700/BC 5300 Grain sizes 20/45/70/95/125/150 mm



plate continuously guides material to the crushing jaw.





Our Bucket Crushers combine low maintenance and high performance. On-site crushing also means less transportation and dumpsite costs.

Crushing jaw plates can be easily replaced on-site.

BC range		BC 2100 <sup>3</sup>	BC 2500 <sup>3</sup>	BC 3700 <sup>3</sup>	BC 5300 <sup>3</sup>
Carrier weight class <sup>1</sup>	t	18-28	22-30	28-38	35-54
Service weight <sup>2</sup>	kg	2,250	2,870	4,290	6,050
Product weight	kg	2,120	2,670	4,000	5,700
A	mm	2,046	2,465	2,575	2,829
В	mm	1,311	1,500	1,600	1,700
С	mm	930	900	1,076	1,285
D	mm	400	420	420	465
E	mm	730	730	900	1,100
Loading volume	m³	0.5	0.8	1.0	1.2
Oil flow rate	l/min	140-160	160-180	180-200	300
Max. operating pressure	bar	250	250	250	320

Weights apply to standard carriers only. Any variances must be agreed with Epiroc and/or the carrier manufacturer prior to attachment.
 Attachment with average-sized adapter plate
 Drainage line required





# Sort it out on-site


Sort and separate rocks, crushed concrete and recycling material with speed and precision using our high-performance Bucket Screeners.

The internal timing belt transmission, driven by a powerful hydraulic motor, allows the use of a large main roller bearing and optimizes productivity.

The large hopper capacity enables maximum intake and thus a constant feeding with material.

Extra large dodecagonal baskets and hexagonal profile of the screening mesh enables efficient material screening.





The use of  $\ensuremath{\mathsf{special}}$  wear  $\ensuremath{\mathsf{resistant}}$  steel guarantees highest durability even under the harshest conditions






Stackable screening baskets with different mesh sizes: 20/30/40/50/60 and 80 mm

BS range		BS 1600	BS 2200
Carrier weight class <sup>1</sup>	t	18-25	24-38
Service weight <sup>2</sup>	kg	1,710	2,450
Product weight	kg	1,550	2,200
A	mm	2,500	2,800
В	mm	1,700	2,000
С	mm	1,610	1,890
D	mm	1,300	1,600
E	mm	1,230	1,425
Loading volume	m³	1.5	3
Oil flow rate	l/min	160-180	180-200
Max. operating pressure	bar	200	250

 $<sup>^1 \ \ \</sup>text{Weights apply to standard carriers only. Any variances must be agreed with Epiroc and/or the carrier manufacturer}$ prior to attachment.

<sup>2</sup> Attachment with average-sized adapter plate



Our consumables and wear parts are the right choice when maximum output and low lifecycle cost are in focus of your daily work.



You can find our consumables catalog for hydraulic breakers here.



You can find our consumables catalog for silent deconstruction tools and drum cutters here.

- f facebook.com/epirocdemolition
- f facebook.com/epirocgroup
- X twitter.com/epirocgroup
- instagram.com/epiroc.demolition.recycling
- in linkedin.com/company/epiroc

## United in performance. Inspired by innovation.

Performance unites us, innovation inspires us, and commitment drives us to keep moving forward. Count on Epiroc to deliver the solutions you need to succeed today and the technology to lead tomorrow.

epiroc.com

