SmartROC T40

Tophammer surface drill rigs for quarrying and construction

Hole diameter: 64–127 mm (2.5°–5°)







6th Sense

Smart. Safe. Seamless.

SmartROC T40 is a 6th Sense product.

6th Sense is the Epiroc way of optimizing your value chain through automation, system integration and information management.

T40



A master of fuel efficiency

When it comes to fuel efficiency, the SmartROC T40 burns less diesel than any other rig in its class. It's a great performer — even under the toughest drilling conditions.

This rig is built with the operator in mind. It features an ergonomic user interface to make drilling safer, faster and more effective. The SmartROC T40 is easy to operate and highly productive. It delivers the lowest cost per cubic meter of any rig in this hole range. The Rig Control System controls the engine RPM and compressor load automatically to deliver exactly the amount of power demanded by current conditions.

The entire architecture of the SmartROC T40 is designed to be efficient. Vital components are strategically placed to make servicing easier. Additionally, the length of hydraulic hoses is kept to a minimum — this reduces the amount of hydraulic oil needed.

🕀 Main benefits

Class-leading fuel efficiency - even lower fuel consumption reduces costs and environmental impact

Boosted productivity thanks to a range of smart features and options

Enhanced automation helps to achieve new levels in consistency and output

Earn more per cubic meter

A SmartROC can be equipped with the optional hole navigation system (HNS) from Epiroc. This enables drill pattern navigation via satellite receivers. HNS helps ensure that holes are in the right place, at the correct inclination, and drilled to the required hole length as defined in the drill plan. The result is a decrease in drill and blast costs per cubic meter produced.







Further improved fuel efficiency

The entire system is designed to minimize energy loss. The operator can adjust precisely the flushing air volume and the dust collector fan speed according to need directly from the cabin. This ensures that both deliver only what is necessary for the best performance. Engine RPM and compressor load are self-adjusting according to demand. Three variable hydraulic pumps help lower engine speed during none-drilling time and tramming. Additionally, an automatic cooler-fan control is fitted as standard.

Operator in focus

For technology to be truly of value, it must be easy to use. This rig integrates advanced technology seamlessly, offering ease-of-use and safety. The airconditioned cabin is FOPS and ROPS-approved to protect the operator and is a pleasent environment to work in. The operator has full control over an efficient drilling cycle via two multifunction joysticks and a touchscreen display. The ergonomically designed controls together with supporting armrests help to reduce the strain on arms and wrists.

Constantly evolving — even more productive

Maintenance tasks on the SmartROC T40 are easy to perform thanks to logically positioned service points and large hatches. The rig control system assists with problem searching in order to keep downtime to a minimum. The feed system now features a large pulley wheel which reduces wear on the cable. Additionally, 7+1 or 9+1 rod handling systems are available. The 9+1 system makes the rig even more compact for easier loading and transport. The feed-sensors have been repositioned to keep them out of harm's way and ensure functionality.

A comprehensive service offering

Even the best equipment needs to be serviced regularly to make sure it sustains peak performance. An Epiroc service solution offers peace of mind, maximizing availability and performance throughout the lifetime of your equipment. We focus on safety, productivity and reliability.

By combining genuine parts and an Epiroc service from our certified technicians, we safeguard your productivity - wherever you are.



Technical specifications

Main components

- Hydraulic cylinder fe • Track frames with single grouser pads Carousel type rod ha and cleaning holes
- Hydraulic track oscillation and two speed traction
- Atlas Copco screw type compressor
- FOPS and ROPS-approved operator cabin
- LED work lights.
- Folding boom system.
- · Aluminum profile feed beam. Air flow switch

Hole range (recommended)

	Threads	Metric	US
		Ø 64–115 mm	2.5"-4,5"
Rods and hole length			
9+1 RHS carousel, length = 3 660 mm, starter rod length max 4 220 mm	T45/T51	36 m	118.1 ft
9+1 RHS carousel, length = 3 660 mm, starter rod length max 5 490 mm	T45	37 m	121.4 ft
7+1 RHS carousel, length = 4 220, starter rod length max 5 490 mm	T45	30.1 m	98.8 ft
6+1 RHS carousel, length = 4 220, starter rod length max 5 490 mm	T51	30.1 m	98.8 ft
Noise reduction kit option, 7+1 RHS, carousel, length = 3 660 mm, starter rod length max 4 220 mm (T51 6+1)	T45/T51	28.5 m	93.5 ft

Hydraulic Rock drill

-										
Rock drill	Hole diameter		Impact power	Hydraulic p	ressure, max	Impact rate, max	Torque, max	(Weight appr	x
COP SC25-HF	Ø 64–89 mm Ø 2,5"–3,5"	5" 25 kW/33.5 hp	240 bar 3 481 psi	3 481 psi	FE (71)	1 550 Nm	1 143 lbf/ft	189 kg	417 lb	
COP SC25X-HF		02,5-3,5	25 kw/ 33,5 hp	240 Dai	3 401 þSi	55/71 Hz 1550	1 330 Milli	1 143 101711	250 kg	551 lb
COP SC25-HE	Ø 76-127 mm	Ø 3"-5" 25 kW/33.5 hp	25 kW/33.5 hp	200 bar 2	2 900 psi 44/55 Hz		1970 Nm	1 453	195 kg	430 lb
COP SC25X-HE		03-5	25 kw/ 33,5 np	200 bar	2 900 psi	447 55 HZ	1970 Nm	lbf/ft	255 kg	562 lb

Engine

Caterpillar turbo charged diesel engine							
CAT C7.1 Tier 4 Final/Stage 5 (EU/US cert.)	168 kW/225 hp						
CAT C7.1 Tier 3/stage IIIA	(at 2 200 rpm)						

Carrier			Compressor		
	Metric	US	Atlas Copco OIS K-3 screw compressor	6-C111 GD	
Tramming speed	3.1 km/h	1.5 mph	•	40.5	
Track oscillation	±12°	±12°	Working pressure, max	10.5 bar	152 psi
Ground clearance	455 mm	17.9*	FAD, at normal	153 l/s	324
			working pressure		cfm

Volumes			Hydraulic system			Electrical system	
	Metric	US	Pumps at 1800 rpm	Metric	US	Voltage	24 V
Hydraulic oil tank	100 l	26.4 gal	Axial piston pump (1)	171 l/min	45.1 gal/min	Batteries	2 x 12 V, 185 Ah
Hydraulic system, total	160 l	42.3 gal	Axial piston pump (2)	75 l/min	19.8 gal/min	Alternator (Tier 3)	28 V, 80 Ah
Compressor oil	22 l	5.8 gal	Axial piston pump (3)	50 l/min	13.2 gal/min	Alternator (Tier 4 Final)	28 V, 105 Ah
Diesel engine oil	16 l	4.2 gal	Gear pump (4)	30 l/min	7.9 gal/min	Work lights LED type, front	4 x 3 500 lumen
Diesel engine, cooling water	43 l	11.4 gal	Gear pump (5)	40 l/min	10.6 gal/min	Work lights LED type, rear	2 x 3 500 lumen
Diesel engine fuel tank	370 l	97.7 gal	Hydraulic oil cooler max	50°C	122°F	Work lights LED type, feed	2 x 5 300 lumen
Traction gear	31	0.8 gal	ambient temp.	50 0		Warning lamp and reverse buzzer	
Lubrication tank (ECL)	10 l	2.6 gal	Return & drainage filters (filtration rate)	10 µm absol	lute		
DEF fluid tank (Tier 4 Final only)	24 l	6.3 gal	Anti-jamming, Feed spee	d control, Prop	portional		

Dust collector DCT 110

	Metric	US
Filter area	11 m ²	118 sq.ft
Number of filter elements	11 pcs	11 pcs
Suction capacity at 500 mm wg	560 l/s	1200 cfm
Suction hose diam	127 mm	5"
Cleaning air pressure, max	7.5 bar	109 psi
Cleaning air consumption	2-4 l/pulse	0.06-0.12 cu.ft/pulse

Hydraulic cylinder feed system	Automatic cooler fan control
 Carousel type rod handling 	 Adjustable dust collector fan speed
system, 1+7 or 9+1 rods	 Double hydraulic drill rod support
Hydraulic rock drill	with movable down support
Dust collector (DCT)	Service lamp inside canopy
 Dust pre separator 	 Rock drill oil collecting system
Double hose drum	Rubber skirt for Dust collector (DCT)
 Adjustable flushing air system 	COP Logic

Adjustable flushing air system

Feed

Hydraulic cylinder feed with hose guide and double drill rod support with movable lower guide/dust hood	Metric	US
Extension	1400 mm	55.1°
Rate, max	0.92 m/s	184 ft/min
Force, max	20 kN	4 400 lbf
Tractive pull, max	20 kN	4 400 lbf
Total length	8 230 mm	27 ft
Total length, shorter feed	7 350 mm	24 ft
Travel length	4 982 mm	15.4 ft
Travel length, shorter feed	4 090 mm	13.4 ft

control – feed RPCF. Proportional control impact DPCI

Sound and vibration'

Cabin: A-weighted	77 dB				
Cabin: Weighted w	< 0.5 m/s ²				
A-weighted Sound	124 dB				
A-weighted sound pressure level, LpA, calculated (distance from rig)					
10 m	96 dB		160 m	72 dB	
20 m	90 dB		320 m	66 dB	
40 m	84 dB		640 m	60 dB	
80 m	78 dB		1280 m	54 dB	

The declared noise emission values should be combined with a measurement uncertainty of KpA=6 dB. The sum The becaute in high emission value and the uncertainty value represent an upper limit of the range. In which measured values are likely to be included. The values were determined in accordance with the standards ISO 3744.2010 (for sound power level estimation). ISO 112031995 (for sound pressure calculation at different distances from the rig). ISO 112012010 (for operator cabin sound pressure level) and ISO 2631-1 (for whole body vibration).

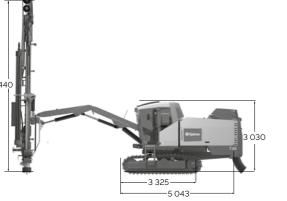
Technical specifications

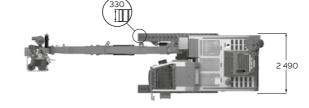
Technical specifications



Outlet socket, 24 V

(8 mm side window)







Feed dumped 1

Transport dimensions

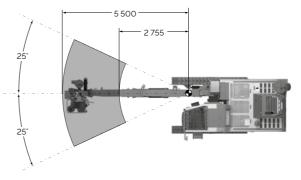
Feed dumped 1	Metric	US
Height (H1) (*to top of antenna mount)	3 200 mm	126"
Length (L1)	12 600 mm	496*
Feed dumped 2		
Height (H2)	3 400 mm	134"
Length (L2)	12 800 mm	504"




Feed dumped 2

Weight

Standard unit excluding all options and drill rod	Metric	US
Tier 3 engine	15 100 kg	33 290 lb
Tier 4 Final/Stage 5 engine	15 300 kg	33 730 lb



Horizontal reach (mm)



Feed with toe-hole kit

Selection of options

Cabin

- · Window panes: Laminated 24 mm clear front, 10 mm roof and 8 mm tinted side - toughened 8 mm rear
- Tinted 10 mm roof window
- Window wiper on right hand window • Sun shade kit (rear side, rear windows
- and roof)
- Reverse camera integrated into RCS display
- Bluetooth radio
- Camera for support leg Cabin boarding light

Carrier

- Hydraulic support leg
- Hydraulic winch including wire with towing eye and wire guides
- Diesel-driven engine heater
- Electric fuel filling system
- Tow hook
- Track chains with triple grouser pads
- LED side lights (points backwards
- towards the tracks)
- Rubber disc for DCT
- PAR Oil M & S
- Central lubrication system

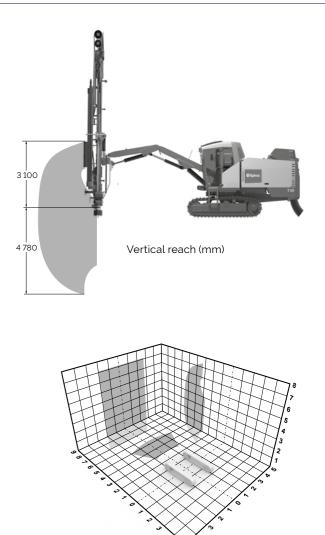
- Tool box left rear side • Extra air outlet on front of the carrier
- Built-in pressure washer

- Feed
- Noise Reduction Kit
- Bigger dowel with big plate to avoid
- sinking in soft ground
- TDS guide tube guides for drill
- rod support:
- TDS 64 for 64 mm guide tube
- TDS 76 for 76 mm guide tube
- TDS 87 for 87 mm guide tube
- Support bracket RHS carousel
- Thread greasing devise ECG (with oil) Thread greasing device, brush type
- (with grease) • 9+1 Rod Handling System
- Shorter feed to aid transport

Hole and inclination systems

- · Laser plane receiver for hole length
 - GPS compass aiming unit
 - Automatic feed alignment





3D coverage area

Air Anti Freezing System

Service lights mounted inside canopy

Protective guard, according to EN16228

Water system

Complete water mist system 150 l tank

Parts and services

- COP Care
- ROC Care

Hole Navigation System (HNS)

 Trimble or Leica receivers radio modem 450 or 900 MHZ GSM modem sensors and ROC Manager software

Automation & software

- Measure While Drilling (MWD)
- ROC Manager
- Interface for 3 part HNS system

Optional equipment not mounted

- Gas charging equipment for rock drill
- First 50 hours service kit for compressor
- Lubrication system
- Conversion kit T38, T45, T51
- Measure While Drilling (MWD)
- RCS service tool-box
- Electrical tool kit

United in performance. Inspired by innovation.

Performance unites us, innovation inspires us, and commitment drives us to keep moving forward. Count on Epiroc to deliver the solutions you need to succeed today and the technology to lead tomorrow. **epiroc.com**

