





## Main benefits

**Lowest possible fuel consumption** and highest possible fuel efficiency

**Continuously delivers result** due to robust hydraulics and reliable control system

**High availability guaranteed** thanks to the dependable construction

# Efficient and versatile in all conditions

The FlexiROC T45 is designed and constructed for high performance in construction work. It is also an efficient alternative for medium size open pit mines. Even in the most demanding terrain, this rig can work effectively thanks to the reach of its long boom and low centre of gravity.



### Flexibility for long-term productivity

The FlexiROC T45 is equipped with Epiroc's dependable and highly productive rock drill control system, COP Logic. The system is upgradable and ready for future updates, this is the market's most advanced system. A proportional management of feed torque, and impact enables the rig to drill more efficiently even under the most demanding conditions.



#### + Built to protect your core business

A world-class drill rig has to have a world-class cabin. A comfortable and efficient operator is crucial for maximum productivity. The clean lines of the FlexiROC T45 cabin are the result of a focus on ergonomic user-friendliness.



#### + Less is more

Compared to other rigs on the market, the FlexiROC T45 has 50% fewer hoses and 70% fewer couplings. This construction reduces the risk for leakage and because hydraulic functions and electronic modules are located in proximity to their function, the components are easily accessible for maintenance.

## A comprehensive service offering

Even the best equipment needs to be serviced regularly to make sure it sustains peak performance. An Epiroc service solution offers peace of mind, maximizing availability and performance throughout the lifetime of your equipment. We focus on safety, productivity and reliability.

By combining genuine parts and an Epiroc service from our certified technicians, we safeguard your productivity – wherever you are.



### Technical specifications

#### Main components

- Crawler type two speed undercarriage with track oscillation system
- Caterpillar turbo charged diesel engine
- Atlas Copco screw type compressor
- · Dust pre separator
- Combined warning sound and warning light
- Standard boom system/folding boom system
- · Air flow switch
- · Rock drill lubrication system
- COP Logic
- Toe-hole drilling system
- · Carousel type rod handling system
- Hydraulic double drill steel support with movable dust collector hood
- · Double hose drum
- Dust collection system (DCT)
- Operator's cabin, FOPS and ROPS approved

#### Hole range (recommended)

	Threads	Metric	US
Standard boom	T51, T60	Ø 89–152 mm	Ø 3.5-6"
Folding boom	T45, T51	Ø 89–127 mm	Ø 3.5"-5"
Rods and length			
Standard boom with hydraulic rod handling system for max hole length, with 4.2 m (14') extension rods and a 5.5 m (18 ft) starter rod	T51, T60	35 m	115'
Folding boom hydraulic rod handling system for max hole length, with 3.6 m (12') extension rods and a 4.2 m (14 ft) starter rod	T45, T51	29 m	95'

#### Hydraulic rock drill

Rock drill	Boom	Impact power	Hydraulic pressure, max		Impact rate, max	Torque, max		Weight approx	
COP SC25-HE	Folding boom	25 LAV / / 22 5 h =	200 bar 2 900 psi 44 Hz/55 Hz	1550 Nm	1143 lbf/ft	195 kg	430 lb		
COP SC25X-HE		25 kW/33.5 hp		44 HZ/55 HZ	1970 Nm	1453 lbf/ft	249 kg	549 lb	
COP 3060	Standard boom 30 kW/41 hp	240 bar 3 48:	2 401 mai	FOLI-	2.450 Nm	1807 lbf/ft	315 kg	694 lb	
COP 3060EX		30 KW/41 Np	240 Dar	3 481 psi	50 Hz	2 450 Nm	1607 (0171)	355 kg	783 lb

#### Feed with standard boom

Hydraulic chain driven aluminum feed with hose guide and double drill steel support with movable lower guide/dust hood	Metric	US
Feed extension	1900 mm	75
Feed rate, max	0.9 m/s	177 ft/min
Feed force, max	40 kN	8 992 lbf
Tractive pull, max	50 kN	11 240 lbf
Total length	9 500 mm	374"
Travel length	5 520 mm	217"

#### **Engine**

Caterpillar turbo charged diesel engine	
CAT C9.3B Tier 4 Final/Stage 5 (EU/US cert.)	250 kW/340 hp (at 1 900 rpm)
CAT C9.3B Tier 3/EU stage IIIA	250 kW/340 hp (at 1 900 rpm)

Compressor

#### Carrier

Carrier		Compressor			
	Metric	US	Atlas Copco C146-	Metric	US
Tramming	ning 3.4 O7, screw-type				
speed	km/h	2.1 mph	mph Working		174 psi
Track oscillation	±10°	±10°	pressure, max	12 bar	1/4 psi
Ground clearance	405 mm	16"	FAD, at normal working pressure	223 l/s	472 cfm

#### Volumes

	Metric	US
Hydraulic oil tank	100 l	36.4 gal
Hydraulic system, total	240 l	63.4 gal
Compressor oil	52 l	13.7 gal
Diesel engine oil	32 l	8.4 gal
Diesel engine, cooling water	75 l	19.8 gal
Diesel engine fuel tank	400 l	105.7 gal
Traction gear	31	0.8 gal
Lubrication tank (ECL)	23 l	6.1 gal

#### **Electrical system**

Voltage	24 V
Batteries	2 x 12 V, 185 Ah
Alternator	28 V, 105 Ah
Work lights LED type, front	4 x 3 500 Lumen
Work lights LED type, rear	2 x 3 500 Lumen
Work lights LED type, feed	2 x 5 300 Lumen
Warning lamp and reverse buzzer	

#### Feed with folding boom

Hydraulic chain driven steel feed with hose guide and double drill steel support with moveable lower guide/dust hood	Metric	US
Feed extension	1150 mm	45"
Feed rate, max	0.9 m/s	177 ft/min
Feed force, max	20 kN	4 496 lbf
Tractive pull, max	30 kN	6 744 lbf
Total length	7 700 mm	303"
Travel length	4 610 mm	182"

#### **Dust collector DCT 200**

	Metric	US
Filter area	20 m <sup>2</sup>	215 sq.ft
Number of filter elements	20 pcs	20 pcs
Suction capacity at 500 mm wg	540 l/s	1 144 cfm
Suction hose diam	127 mm	5"
Cleaning air pressure, max	7.5 bar	109 psi
Cleaning air consumption	2-4 l/pulse	0.06-0.12 cu.ft/pulse

#### Hydraulic system

Pumps at 1900 rpm	Metric	US
Axial piston pump (1)	160 l/min	42.3 gal/min
Axial piston pump (2)	120 l/min	31.7 gal/min
Axial piston pump (3)	40 l/min	10.6 gal/min
Gear pump (4)	40 l/min	10.6 gal/min
Gear pump (5)	40 l/min	10.6 gal/min
Hydraulic oil cooler Max ambient temperature	50°C	122°F
Return & drainage filters (filtration rate)	10 µm absolute	

#### Sound and vibration\*

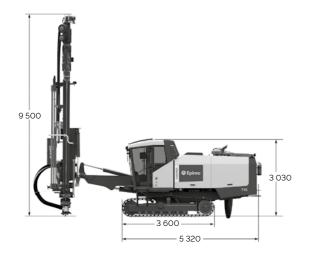
Cabin: A-weighted Sound Pressure Level, LpA		76 dB	
Cabin: Weighted whole body vibration level, a <sub>w</sub>			< 0.5 m/s <sup>2</sup>
A-weighted Sound Power Level, LwA		126 dB	
A-weighted sound pressure level, LpA, calculated (distance from rig)			
10 m	98 dB	160 m	74 dB
20 m	92 dB	320 m	68 dB
40 m	86 dB	640 m	62 dB

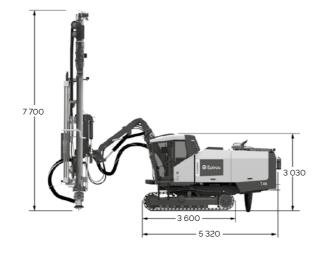
\*The declared noise emission values should be combined with a measurement uncertainty of KpA-6 dB. The sum of declared measured value and the uncertainty value represent an upper limit of the range, in which measured values are likely to be included. The values were determined in accordance with the standards ISO 3744/2010 (for sound power level estimation), ISO 112031995 (for sound pressure calculation at different distances from the rig), ISO 11201/2010 (for operator cabin sound pressure level) and ISO 2631-1 (for whole body vibration).




#### Cabin

- Air conditioning
- FOPS and ROPS approved with rubber vibration dampers
- · 2 x wipers with washer
- · Clear laminated glass (front and roof windows)
- · Clear toughened glass (side and rear windows)
- Fully adjustable operator's seat
- Adjustable foot rest
- Cabin light
- Rig inclination indicator
- · Rear view mirror
- Fire extinguisher, 6 kg (13 lbs) dry chemical type ABE class III type
- Outlet socket, 24 V
- Prepared with speakers for audio system
  - Combined front mounted platform/tool box
  - Electric combined engine/inclination/ hole length instrument in main computer display







Feed dumped (standard boom)

Feed dumped (folding boom)


#### Transport dimensions

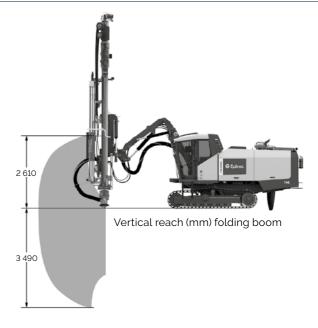
6

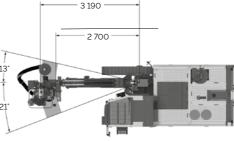
Transport annensions		
Standard boom	Metric	US
Height (H1)	3 300 mm	130"
Length (L1)	10 700 mm	422"
Folding boom		
Height (H2)	3 300 mm	130"
Length (L2)	13 300 mm	524"

#### Weight

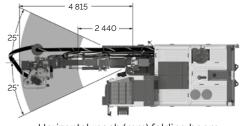
Standard unit excluding all options and drill steel	Metric	US
Standard boom	20 100 kg	44 313 lb
Folding boom	17 700 kg	39 022 lb



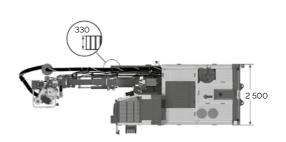





Horizontal reach (mm) standard boom



Horizontal reach (mm) folding boom





Valid for both standard and folding boom

#### **Selection of options**

#### Carrier

- Hydraulic support leg
- Hydraulic winch, radio remote controlled
- with towing eye and wire guides

   Electric refuelling pump

   Track chains with single/triple grouser
- Extra LED work lights
- · Water mist system, 400 l

#### Safety cabin

- · Clear laminated glass (front and roof windows)
- · Tinted toughened glass (side and rear windows)

  • Wiper for right hand side window
- Sun shade kit (rear side and rear windows)
- · Radio/bluetooth
- · Reverse camera

- Feed ⋅ Wide feed foot
- · TDS guide tube guides for drill steel support:
- TDS 64 for 64 mm guide tube TDS 76 for 76 mm guide tube TDS 87 for 87 mm guide tube

#### Hole measuring systems

- · Laser receiver upgrading kit
- GPS compass for parallel holes

#### Lubrication

- Central lubrication system, type HydroScand
- Thread greasing devise ECG (with oil) Thread greasing device, brush type
- (with grease)
- PAR Oil S · PAR Oil M

#### **Environment conditions**

- · Diesel driven engine heater
- Artic hydraulic oil, VG 32
- Tropical hydraulic oil, VG 68 · Biological hydraulic oil, VG 46
- Rock Drill control system

#### Progressive COP Logic

### Delivered equipment, not mounted

- Gas charging equipment for rock drill • First 50 hours service kit for compressor
- · Conversion kit T45, T51, T60
- ROC Manager with bench plan
- RCS service tool box
- · Electrical tool kit

7

# United in performance. Inspired by innovation.

Performance unites us, innovation inspires us, and commitment drives us to keep moving forward.

Count on Epiroc to deliver the solutions you need to succeed today and the technology to lead tomorrow.

epiroc.com

